Formal Parameters of the Control of

Brand guidelines

Contents

About	3	Master logo #2	12
Color palette	4	Logo variations	13
Master logo #1	5	Logo usage	14
Logo variations	6	Typography	16
Logo Incorrect Usage	7	Typefaces	17
Logo Alternatives	8	Strapline Positioning	18



About

Broadband forum

Describe the personality of the business.

Lorem ipsum dolor sit amet, consectetur
adipiscing elit. Donec efficitur augue vitae
quam dignissim feugiat et elementum erat.

Lorem ipsum dolor sit amet, consectetur
adipiscing elit. Proin tempus suscipit ipsum,
nec facilisis nunc laoreet pharetra.


www.acmecompany.com.au +613 911 5799 info@acmecompany.com.au





Color palette


Primary



HEX 00C749

R0 G199 B73


C50 M0 Y100 K0



HEX 135056 R19 G80 B86 C90 M53 Y54 K33



HEX 8D80FC R141 G128 B252 C53 M52 Y0 K0



HEX 1E1E5D R30 G30 B93 C100 M100 Y32 K25

Secondary



R43 G43 B43 C70 M64 Y63 K65


HEX 2B2B2B



HEX CCD4E1

R204 G212 B225

C18 M11 Y5 K0



R230 G235 B239 C8 M4 Y3 K0



Master logo #1





Logo variations

Full Colour




Dark Monocromatic



Light Monocromatic











Logo Incorrect Usage

Distorted Scale



Changing colour from specified standard



Keyline around logo



Rotate Arrow



Reposition arrow



Logo over photography





Logo Alternatives









































For referencing USP itself.





For certified product usage.





For referencing the certification program or for members to use in a general sense.







Master logo #2





Logo variations

















Logo usage





Minimum width

The logo minimum width is 70px or 25mm.

Exclusion zones

Always allow a minimum space around the logo. Use the inter piece of the arrow as a space about all logos with the same arrow shape. Examples of exceptions will be shown



Maximum width

There is no maximum size defined for this logo.








Exclusion zones

Examples of Logo exclusions where the center arrow is not applicable.





Typography

Avant Garde

Paragraph font

ABCDEFGHIJKLMNOPQRSTUVW abcdefghijklmnopqrstuvw 1234567890!@#\$%^&*()_+=":?><

Book

Semiotics aesthetic freegan pour-over jianbing. Artisan blog retro neutra.

Medium

Semiotics aesthetic freegan pour-over jianbing. Artisan blog retro neutra.

Bold

Semiotics aesthetic freegan pour-over jianbing. Artisan blog retro neutra.

Arial (Print)

Paragraph font

ABCDEFGHIJKLMNOPQRSTUVW abcdefghijklmnopqrstuvw 1234567890!@#\$%^&*() +=":?><

Regular

Semiotics aesthetic freegan pour-over jianbing. Artisan blog retro neutra.

Italic

Semiotics aesthetic freegan pour-over jianbing. Artisan blog retro neutra.

Bold

Semiotics aesthetic freegan pour-over jianbing. Artisan blog retro neutra.



Typefaces

The identity uses Avant Garde as it's preferred headline typeface. Titles, signs, straplines or other important and short pieces of text should use the appropriate weight.

Arial is used as the body face and should only be used in headers when Avant Garde is unavailable. Arial displays well on screen, both in headings and on large bodies of text.

The full families of both faces are used. Generally, the more important the text dictates the point size and weight of the text.

Avant Garde

Headline 45pt Max Secondary Header 32pt Max

Arial (Print)

Headline 55pt Max

Secondary Header 32pt Max

Sub-Header 20pt Max

Body Copy 9pt to 12pt

Arial (Screen)

Headline 55pt Max

Secondary Header 32pt Max

Sub-Header 26pt Max

Powerpoint Body 20pt Max

Web Body 12pt Max



Strapline Positioning

Short

When a strapline is used in conjunction with the logo, the hierarchy of the mark must prioritise the logo. Therefore, the strapline must be positioned below the logo as illustrated here. The distance between the bottom of the logo must be equal to 1/3rd the height of the text in the logo. The height of the text in the strapline must also be equal to 1/3rd the height of the text in the logo.



Ennius et sapines et fortis

Long

To maintain considered composition between the logo and the strapline, a maximum line length has been set for the strapline. If the strapline is to exceed this line length, the strapline must continue below as shown.





 χ